

NRC Publications Archive Archives des publications du CNRC

Differential mobility spectrometry of paralytic shellfish toxins for enhanced selectivity of LC-MS analysis Beach, Daniel G.

For the publisher's version, please access the DOI link below./ Pour consulter la version de l'éditeur, utilisez le lien DOI ci-dessous.

https://doi.org/10.4224/23001797

NRC Publications Archive Record / Notice des Archives des publications du CNRC : https://nrc-publications.canada.ca/eng/view/object/?id=80555293-306e-4acb-867a-2463d5eb0f67 https://publications-cnrc.canada.ca/fra/voir/objet/?id=80555293-306e-4acb-867a-2463d5eb0f67

Access and use of this website and the material on it are subject to the Terms and Conditions set forth at <u>https://nrc-publications.canada.ca/eng/copyright</u> READ THESE TERMS AND CONDITIONS CAREFULLY BEFORE USING THIS WEBSITE.

L'accès à ce site Web et l'utilisation de son contenu sont assujettis aux conditions présentées dans le site <u>https://publications-cnrc.canada.ca/fra/droits</u> LISEZ CES CONDITIONS ATTENTIVEMENT AVANT D'UTILISER CE SITE WEB.

Questions? Contact the NRC Publications Archive team at PublicationsArchive-ArchivesPublications@nrc-cnrc.gc.ca. If you wish to email the authors directly, please see the first page of the publication for their contact information.

Vous avez des questions? Nous pouvons vous aider. Pour communiquer directement avec un auteur, consultez la première page de la revue dans laquelle son article a été publié afin de trouver ses coordonnées. Si vous n'arrivez pas à les repérer, communiquez avec nous à PublicationsArchive-ArchivesPublications@nrc-cnrc.gc.ca.



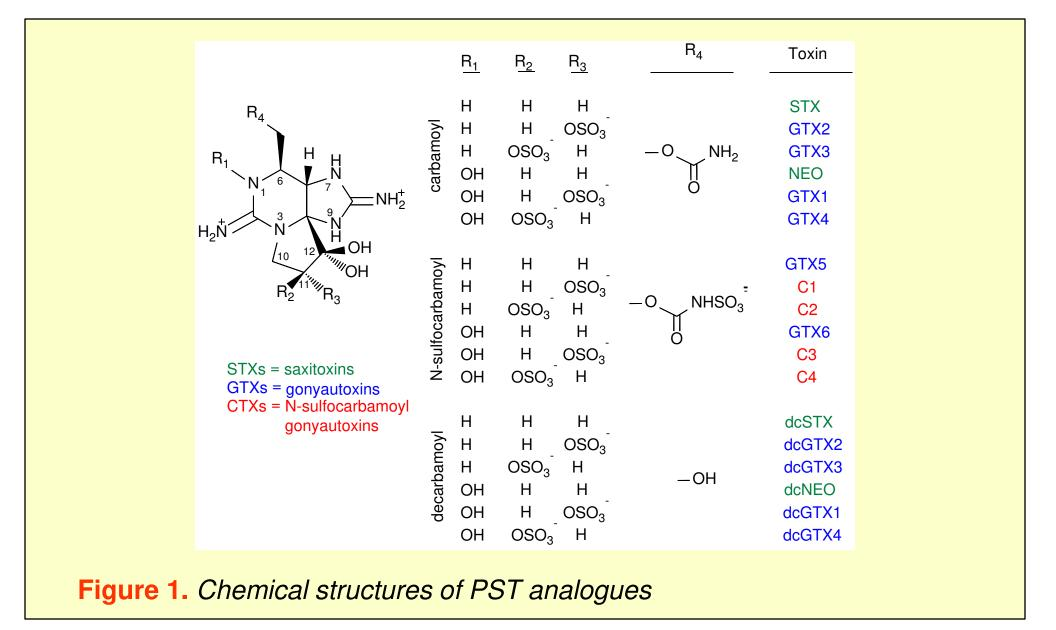




NRC-CNRC

Introduction and Overview

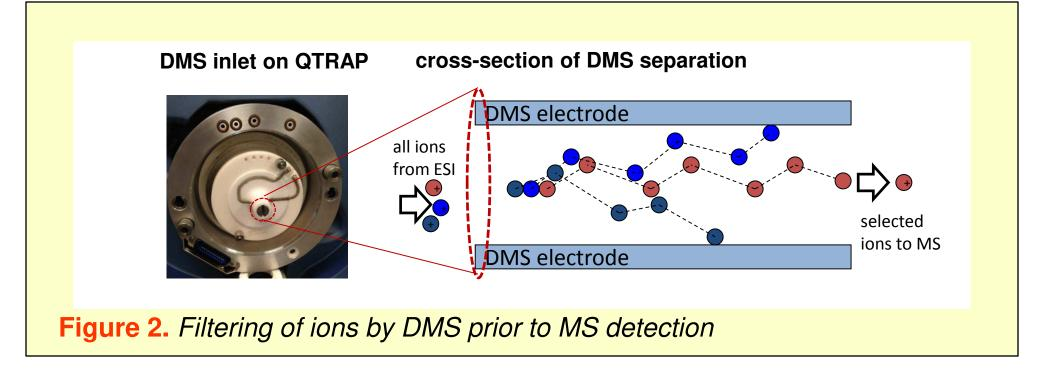
- Paralytic Shellfish Toxins (PSTs) are a class of potent neurotoxin of algal origin that lead to intoxication and death annually as the result of consumption of contaminated shellfish.
- LC-MS is widely used for analysis of algal biotoxin, but challenges remain with small polar toxins like paralytic shellfish toxins (PSTs).
- PSTs exist as a mixture of isomers and analogues (Fig. 1) that must be separated prior to MS/MS analysis in complex biological and environmental samples prone to matrix interference.



- Recent work on the polar neurotoxin β -N-methylamino-L-alanine and its isomers showed the benefit to selectivity and limits of detection that could be achieved by using differential mobility spectrometry (DMS) in combination with LC and MS/MS detection.¹
- Here, this approach is extended to PSTs with the goal of investigating their behaviour during DMS separation and developing a quantitative LC-DMS-MS/MS method.
- Preliminary using cylindrical FAIMS showed the promise of separating PSTs from one another using differential mobility.²
- Precise metering of low (< 1%) concentrations of solvent vapours as carrier gas modifiers has been critical to the optimization of DMS separations for small polar analytes.
- Insight is gained into the causes of in-source fragmentation of labile PSTs before, during and after DMS separation.

Experimental

- SCIEX 5500 QTRAP operated in positive ionization mode
- NRC HILIC Method Agilent 1260 LC 5 μm TSKgel Amide-80 column (250 x 2 mm ID, Toso Hass) \circ CH₃CN/H₂O gradient, 50 mM HCOOH + 2 mM NH₄OOCH
- Routine UHPLC HILIC Method Agilent 1290 LC
 - \circ 1.7 µm BEH Amide (100 mm x 2.1 mm ID, Waters)



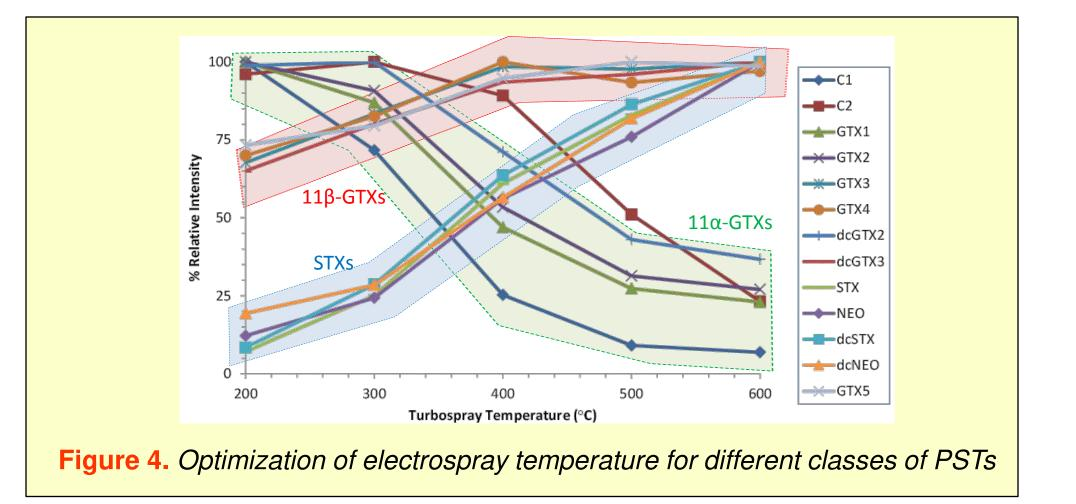
• A SelexION DMS was modified for external metering of carrier gas modifier as described previously.^{1,2,3}

|--|

Differential Mobility Spectrometry of Paralytic Shellfish Toxins for Enhanced Selectivity of LC-MS Analysis

Source Fragmentation of Labile PSTs

- Sulphated PSTs exist as pairs of extremely labile $11-\alpha$ and stable $11-\alpha$ β epimers.
- For each source parameter, a compromise setting is needed that will preserve fragile PSTs but sensitively detect stable ones.



• Similar trends are observed for energies, temperatures and gas flows elsewhere in the MS source, during CID and for DMS optimization.

DMS Optimization

- The DMS carrier gas modifier delivery system was modified to allow for external metering of modifier solvent.
 - \circ allowed for a full range of modifier concentrations to be investigated
 - improved signal stability and DMS peak shape
- Improved selectivity was observed at high dispersion voltage at the cost of sensitivity, especially for labile PSTs.

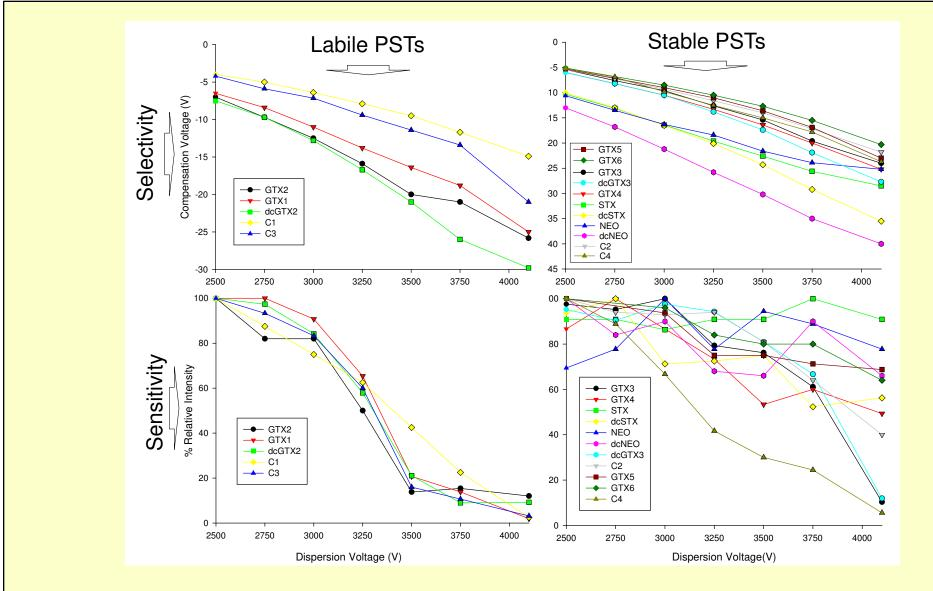


Figure 5. Impacts of varying dispersion voltage on CV of transmission and sensitivity of PSTs analyzed by ESI-DMS-MS. (0.4 % MeCN modifier)

• Improved selectivity was observed at low carrier gas concentration (~ 0.25 %), but higher concentrations (~ 1%) showed a protective effect on labile PSTs.

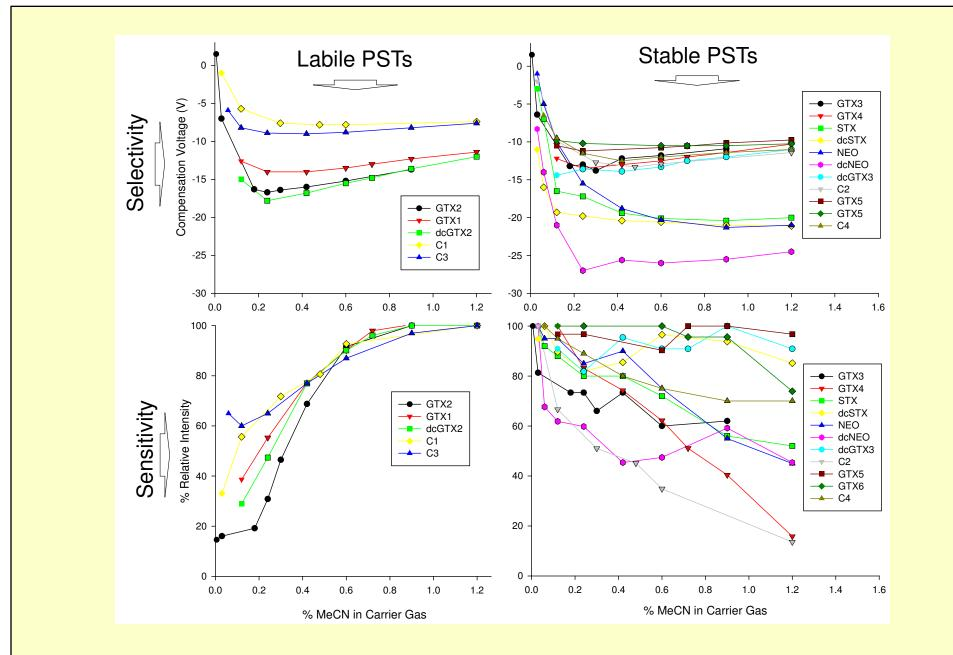


Figure 6. Impacts of varying acetonitrile concentration in carrier gas on CV of transmission and sensitivity of PSTs analyzed by ESI-DMS-MS. (DV = 3250 V)









- Selected reaction monitoring (SRM) transitions become compound specific once a CV is assigned





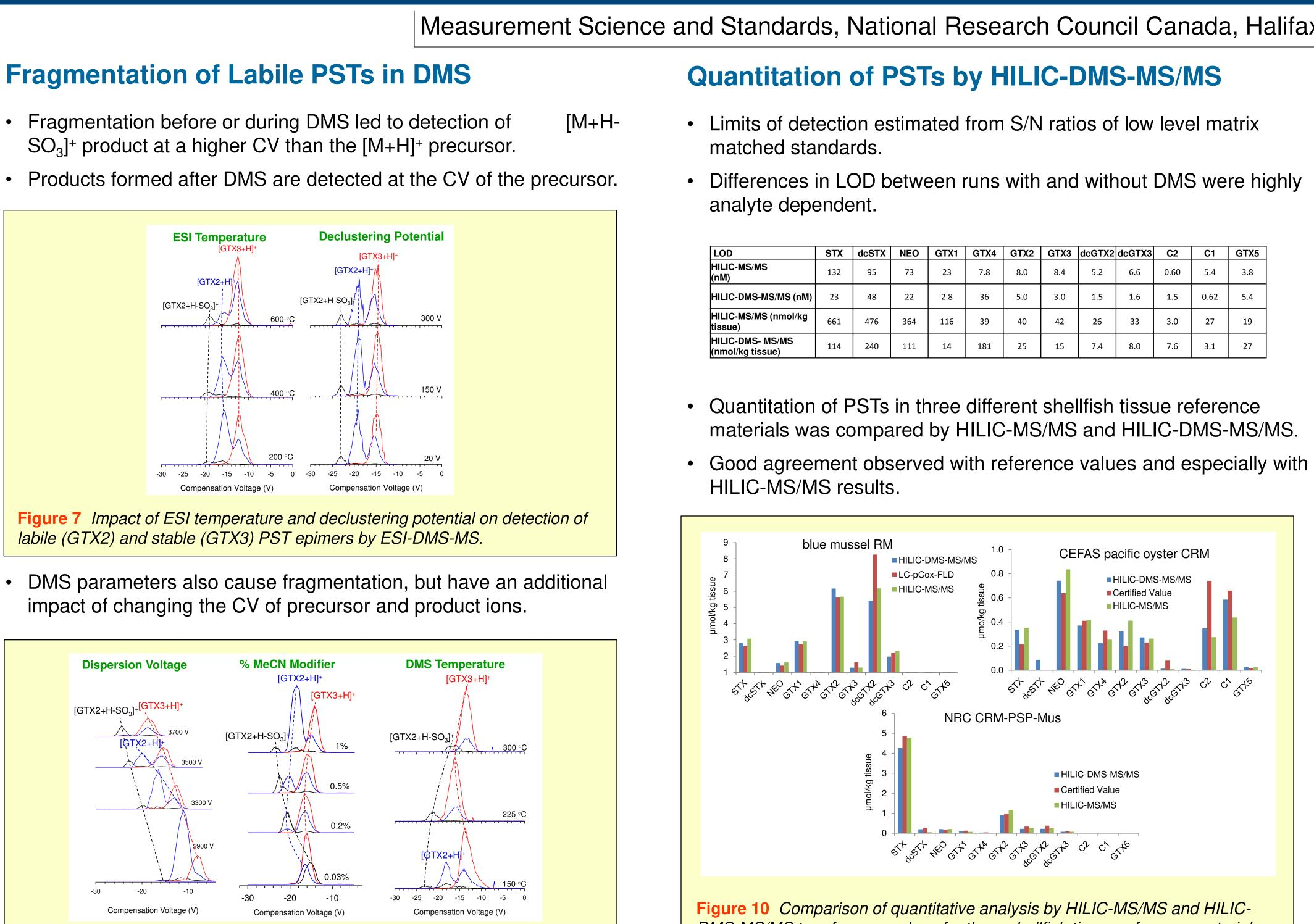


Figure 8. Impact of DMS parameters on detection of labile (GTX2) and stable (GTX3) PST epimers by ESI-DMS-MS.

HLIC-DMS-MS/MS Method Development

• Two sets of DMS conditions investigated in HILIC-DMS-MS/MS:

• Maximum selectivity at 0.35% MeCN modifier and DV = 3250 Improved duty cycle and detection of labile PSTs at 2% MeCN and DV = 3500

• DMS CV switching time slow (msec) compared to SRM (µsec)

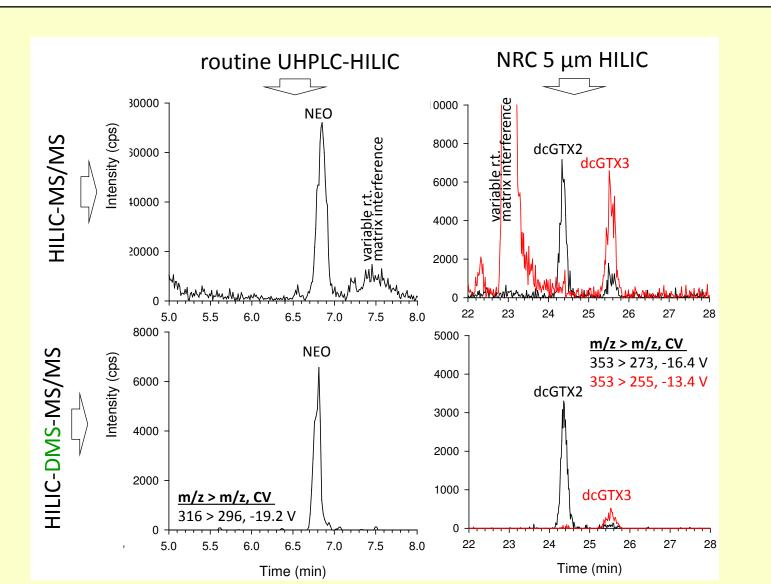
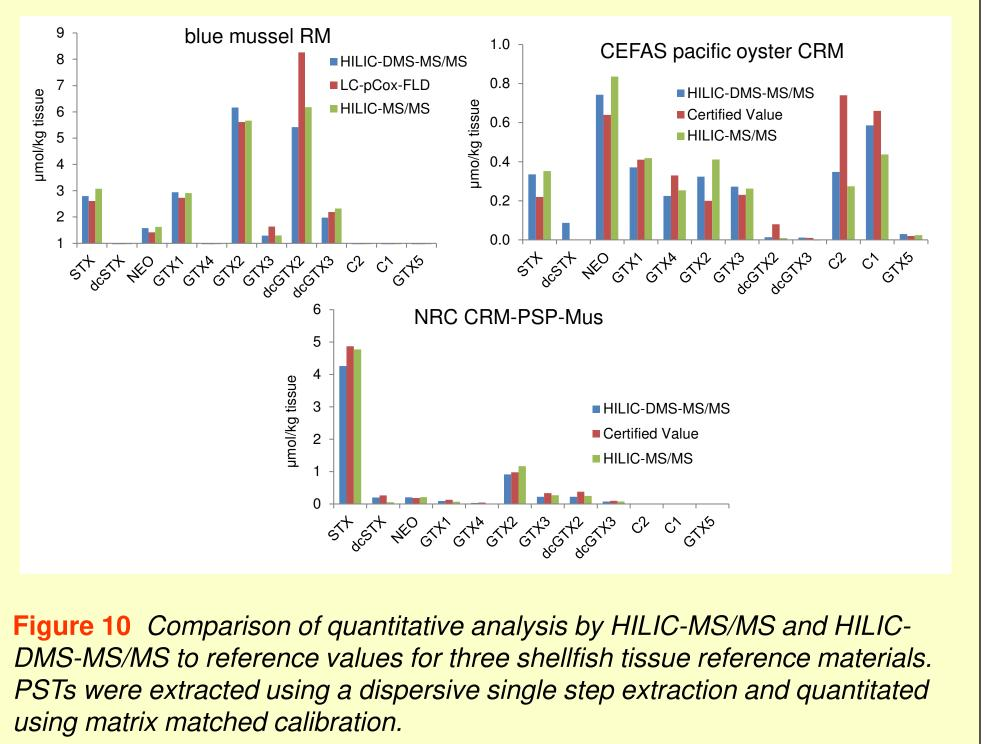


Figure 9. Improvements in selectivity of PST detection using two different HILIC-DMS-MS/MS methods.

• LOD proportional to the number of SRM transitions monitored.¹ Retention time scheduling used to maximize duty cycle in final method.

Measurement Science and Standards, National Research Council Canada, Halifax, NS

LOD	STX	dcSTX	NEO	GTX1	GTX4	GTX2	GTX3	dcGTX2	dcGTX3	C2	C1	GTX5
HILIC-MS/MS (nM)	132	95	73	23	7.8	8.0	8.4	5.2	6.6	0.60	5.4	3.8
HILIC-DMS-MS/MS (nM)	23	48	22	2.8	36	5.0	3.0	1.5	1.6	1.5	0.62	5.4
HILIC-MS/MS (nmol/kg tissue)	661	476	364	116	39	40	42	26	33	3.0	27	19
HILIC-DMS- MS/MS (nmol/kg tissue)	114	240	111	14	181	25	15	7.4	8.0	7.6	3.1	27



Conclusions and Future Work

- DMS showed excellent selectivity for PSTs and was able to separate all isomers from one another.
- Labile analytes are prone to dissociation during DMS separation.
- DMS conditions with higher modifier concentrations and lower temperatures help preserve labile analytes.
- Multidimensional HLIC-DMS-MS/MS method showed improved selectivity compared to HILIC-MS/MS, but at the cost of sensitivity.
- Planar DMS showed similar ability to separate PST epimers to previous work using cylindrical FAIMS³, both of which showed significantly higher resolution of epimers than linear traveling wave ion mobility spectrometry⁴.
- Going forward, HILIC-DMS-MS/MS will be used for PST quantitation in cases where matrix interference is suspected.
- In the future, DMS could be used for direct screening by flow injection DMS-MS/MS, without the need for chromatography.
- The utility of DMS for other classes of algal biotoxins will continue to be investigated.

References

- 1. DG Beach, ES Kerrin, MA Quilliam. Anal. Bioanal. Chem. 2015, 407, 8397.

- 2. RW Purves et al. J. Am. Soc. Mass Spectrom. 2014, 1274. 3. DG Beach, JE Melanson, RW Purves. Anal. Bioanal. Chem. 2015, 407, 2473.
- 4. S Poyer et al. Int. J. Mass Spectrom. 2016, 402, 20.

Daniel G. Beach

